

RESEARCH ARTICLE

Size variations of the amphipod crustacean *Melita palmata* in two Adriatic lagoons: Goro and Lesina

Agnese Marchini^{*}, Sarah Caronni, Anna Occhipinti-Ambrogi

Università di Pavia, Dip.to di Ecologia del Territorio, Pavia; *Corresponding author; address: Università di Pavia, Dip.to di Ecologia del Territorio, Via S.Epifanio, 14, I-27100 Pavia; telephone number: +39 0382 984875, fax number: +39 0382 304610 e-mail: agnese.marchini@unipv.it

Abstract

- Body length of the peracarid crustacean *Melita palmata* (Montagu, 1804) was measured in two Adriatic lagoons,
 Goro and Lesina, in order to verify the relationships between body size and ecological conditions.
- 2 The size class distribution was unequal in the two lagoons. Two distinct generations were observed at Goro, one including small or medium sized juveniles and the other medium or large sized adults; most of the Lesina specimens, instead, had medium-sized bodies and the population size dispersion was lower.
- 3 Mean adult sizes were significantly different among stations and between lagoons.
- 4 Larger sizes were observed in stations at higher salinity, under direct seawater influence, whereas adult individuals of smaller size were present in more confined stations.

Keywords: Adriatic sea, lagoons, Melita palmata, body size, environmental gradient, image analysis.

Introduction

Within the scope of a research project dealing with ecological indicators, two Italian lagoons, Sacca di Goro and Lesina, were considered for sampling surveys of biological communities, including the zoobenthos of artificial hard bottoms. The Sacca di Goro (northern Adriatic sea), an embayment part of the delta system of the river Po, and the coastal Lesina lagoon (southern Adriatic sea), display very different conditions as regards climate, tidal level, continental input, sediment composition (Viaroli and Christian, 2003; Nonnis Marzano et al, 2003). Therefore, they were chosen as a pair of test sites to identify and test different biological indicators of environmental conditions.

Body size descriptors have repeatedly been proposed for monitoring benthic communities (Basset et al, 2004; Mouillot et al, 2006; Reizopoulou and Nicolaidou, 2007), because size is a trait easy to measure and to compare across taxa, guilds and sites, and it is expected to vary along disturbance gradients (Basset et al, 2004). Most researches on body size distribution investigate whole communities, whereas intra-guild or intrapopulation variations have generally been disregarded (Durou et al, 2008). In this paper we investigate the size distribution of a peracarid crustacean species, *Melita palmata* (Montagu, 1804), whose populations are abundant in the two lagoons over a range of different substrata. The observed size spectra are then related to key environmental variables.

Peracarid crustaceans are used as biomonitors in various regions (Gómez-Gesteira and Dauvin, 2000; Guerra-García and García-Gómez, 2001; Chintiroglou et al, 2004) because they are considered very sensitive environmental indicators (Conradi et al, 1997). We focused our attention on the gammaridean amphipod *M. palmata* because it is easy to identify and to collect and it is typical of brackish waters (Bellan-Santini, 1998). Furthermore, its typical laterally compressed body shape allows an easy measure of its total length, which is an appropriate metric to quantify the body size of peracarids living on hard bottoms, as it is related with the ability of the animal in hiding in crevices or among algae (Robson et al, 2005).

Materials and Methods

Description of Melita palmata

Melita palmata (Montagu, 1804) is a gammaridean amphipod belonging to the family of Melitidae (Lincoln, 1979). This peracarid is easily recognizable by the presence of only one dorsal tooth on the segment 1 of the urosome, by its laterally compressed body and its pale yellowish colour (Lincoln, 1979; Karaman, 1982). Sexual dimorphism is clearly visible; in males gnathopod 2 propodus is very large with a quite characteristic trapeziform shape, whereas in females it is not so conspicuous. Moreover, males are generally bigger than females, with an average total length of 11mm, reported for Mediterranean specimens (Karaman, 1982).

M. palmata is a common and abundant in habitant of lagoons, estuaries and all brack is henvironments along the European coasts of the Atlantic, the Baltic, the Mediterranean and the Black Sea (Lincoln, 1979) and it is also present as a non-indigenous species in the SW-Atlantic (Alonso, 1997). It is usually observed where the influence of freshwater is stronger, for example in lagoons or near river mouths, due to its tolerance to a very wide range of salinity rates (Karaman, 1982; Sconfietti, 1989). It lives on sandy and muddy sediments, under stones or cobbles and among algae and seagrass on which it feeds (Lincoln, 1979). Furthermore it can be easily found on submerged structures like wooden poles, which are abundant in the Adriatic lagoons (Sconfietti, 1989). In the Adriatic it has been recorded in the lagoons of Grado (Gemelli et al, 2001), Caorle (unpublished data), Venezia (Sconfietti, 1989), Lesina (Nonnis Marzano et al, 2003) and in the brackish environments of the river Po (Relini et al, 1985; Mistri et al, 2000; Marchini et al, 2004).

Its life cycle is strictly related to the one of macroalgae: it can reproduce all over the year, but the population generally declines in winter (Cunha et al, 1999), showing peaks of reproduction in spring and autumn.

Study area

The Sacca di Goro is a shallow coastal lagoon located in the Po river delta (Fig. 1a), with a surface of 26km² and an average depth of 1.5m. The mean water temperature measured hourly between may 2003 and may 2004 was 17.5 ± 8.5 °C, with minimum and maximum values of 1.1 and 32.3°C respectively. A southern sand bar separates the lagoon from the North-Adriatic Sea, and a branch of the river Po supplies freshwater to the north-western part of the basin. The Sacca di Goro is affected both by chronical and acute disturbances such as eutrophication, heavy metals contamination, clam cultivation, siltation, introduction of exotic species and algal blooms (Viaroli et al, 1992; Bartoli et al, 1997; Viaroli et al, 2001, Bartoli et al, 2001; Locatelli and Torsi, 2002); therefore its macrozoobenthos is typical of heavily impacted coastal environments, with a poor fauna dominated by a few opportunistic species (Reizopoulou et al, 1996; Mistri et al, 2001; Marchini et al, 2004); seagrass meadows are completely absent (Fano et al, 2003).

The Lesina coastal lake (Fig. 1b), has a surface of about 53km^2 and an average depth of 0.8 m. The mean water temperature measured monthly in 2003-04 was 17.8 ± 7.6 °C, with minimum of 7.2°C and maximum of 28.4°C. Lesina lagoon communicates with the South-Adriatic Sea by means of two artificial outlets, one located eastward, sometimes occluded, and one westward, longer and narrower (Nonnis-Marzano et al, 2003). the available hard substrata consisting mainly of wooden poles in both lagoons and, in some cases, in Lesina lagoon, of *Ficopomatus enigmaticus* reefs. Methods for collecting and preserving samples are

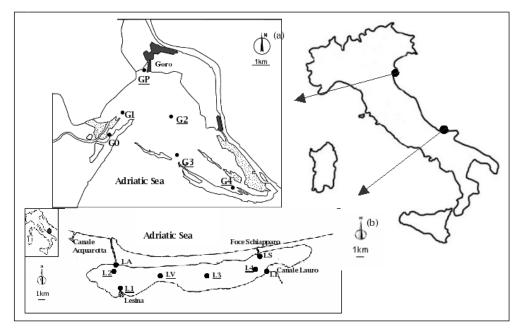


Figure 1. The Goro (a) and the Lesina (b) lagoons. Stations with M. palmata are underlined.

Seasonal streams like the Lauro, located in the eastern area of the lagoon, supply freshwater inflow, thus the salinity gradient decreases from west (values similar to the sea) to east (more brackish values). The catchment area is mostly exploited for agriculture and zooculture; three towns, with a total of about 30,000 inhabitants, are located nearby (Fabbrocini et al, 2005). Wide patches of Ruppia cirrosa and Zostera noltii, and of Cladophora prolifera, Gracilaria confervoides and Valonia aegagrophila cover the bottom (Cozzolino, 1995; Nonnis-Marzano et al, 2003); in the central part of the lagoon biogenic reefs, built by the serpulid polychaete Ficopomatus enigmaticus, provide additional substrata for hard-bottom zoobenthos.

Sampling and data analysis

The benthic macrofauna was collected from

described in Marchini et al (2004). Within the framework of a national research project, two sampling surveys were performed in 6 stations in the Goro lagoon, and 8 stations in the Lesina lagoon, in May and July 2004. However, *M. palmata* was found only in the following stations (Tab. 1): 4 in Goro (G2, G3, G4, GP) and 5 in Lesina (L1, L2, L3, L4, LV); moreover, the July samples were not analysed because amphipods were in short supply. Temperature, salinity and dissolved oxygen were measured by the colleagues of the Research Unit of Parma University.

M. palmata were sorted Individuals of under the stereoscope, and divided into three categories: juveniles (immature individuals without clearly recognizable sexual mature females (ovigerous characters), individuals or with well-developed oostegites), and mature males (individuals with well-developed gnatopod 2 propodus).

	Garo				Lesina				
	G2	G3	G4	GP	L1	L2	L3	L4	LV
N.o of specimens	48	224	320	252	60	27	77	227	13
L _t mean (mm)	6.5 ± 2.0	7.5 ± 2.1	7.1 ± 28	5.1 ± 2.7	6.8 ± 1.5	7.4 ± 1.9	6.3 ± 1.6	5.6 ± 1.3	5.7 ± 1.9
$L_t min (mm)$	3.5	1.9	1.4	1.4	3.5	4.3	26	22	2.7
L _t max (mm)	10.9	11.8	126	13.9	9.8	10.1	10.4	8.8	9.6
М	18	67	106	51	18	9	26	65	1
F	18	111	101	33	32	11	32	87	3
J	12	46	113	168	10	7	19	75	9

Table 1. Results of the *M. palmata* population analysis in each station: *Lt*: total body length; M: number of males; F: number of females; J: number of juveniles.

The total length of each specimen was measured by means of Image Pro-plus (4.5) software package for image analysis; notably, the semi-circular dorsal side of the specimens was approximated to a straight line by means of the "trace" tool of the software.

Total lengths were grouped into 17 size classes (interval 0.75mm), ranging from a minimum of 1.25mm to a maximum of 14mm, in order to produce length-frequency histograms. Measures of juveniles were not considered when comparing sizes in the various stations, in order to exclude the influence of recruitment.

The following statistical tests were carried out with MINITAB Student Release 12 in order to compare the population size structure among stations and between lagoons: the nonparametric Kruskal-Wallis test was performed to compare sample medians among stations and replicates within each station, as the ANOVA test could not be used because the data did not satisfy the condition of homogeneous variances (after Bartlett's and Levene's tests). The one-tailed unpaired t-test (not assuming equal variances) was then employed to order the stations according to the increasing size of their M. palmata population, and to compare the whole populations of Goro and Lesina lagoon. Pearson correlations were calculated between mean adult size and temperature, salinity and dissolved oxygen percent saturation. The combinations of environmental variables best explaining size patterns were identified with the BIO-ENV analysis (Clarke and Ainsworth, 1993) of PRIMER software package, by maximizing the rank correlation between the matrix of environmental data and the matrix of adult size classes frequency. Stations GP and LV were excluded from these last analyses because of lack of environmental data.

Results

Melita palmata was found very abundant in the stations G3, G4 and GP of Goro lagoon, and in the station L4 of Lesina lagoon. On the contrary, in Goro lagoon it was absent in stations G0 and G1, where the river Po influence is stronger; the same could be observed in Lesina lagoon: M. palmata was absent in station LL, near the Lauro river mouth, and in stations LA and LS, located in front of the two artificial channels. The mean temperature and salinity values, measured during the biological samplings in the stations where *M. palmata* was actually found, were respectively: $15.4 \pm 0.5^{\circ}C$ and 21.3 ± 4.8 at Goro, and 21.1 ± 0.7°C and 17.1 ± 3.1 at Lesina.

1248 individuals were considered for total length measurement, 844 from Goro lagoon and 404 from Lesina lagoon. Table 1 shows the total number of measured specimens for each station, the mean, minimum and maximum total body length (Lt) of M. palmata, and the

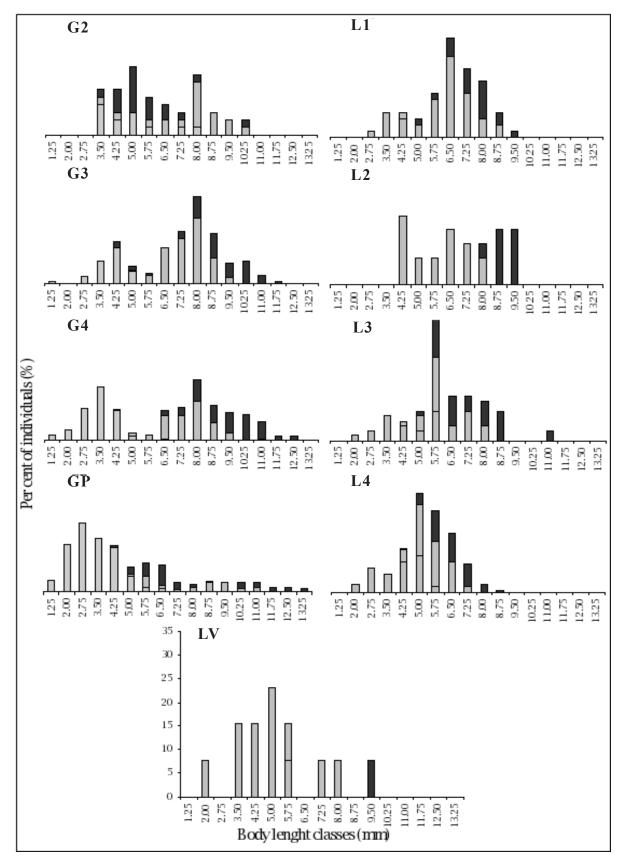


Figure 2. Length frequency histograms of each station of the two lagoons, with indication of total number of measured individuals (N), and percentage of males (M), females (F) and juveniles (J) in the population.

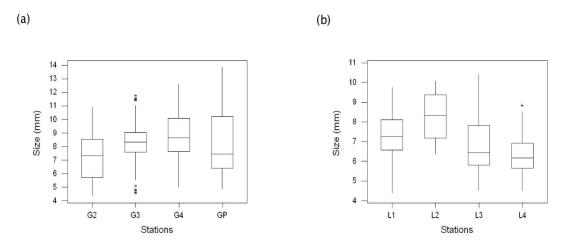


Figure 3. "Box and wiskers" plots of total size (body length) of *M. palmata* in each station of the two lagoons.

subdivision in males, females and juveniles. In each station juvenile, male and female specimens were present: juveniles were dominant in stations GP and LV, and females in stations G3 and L1, while the three groups were equally represented in the remaining stations in both lagoons. The minimum body size was observed in specimens collected in station G4 (1.4mm) of Goro lagoon and in station L4 (2.2mm) of Lesina lagoon, whereas the maximum body size, reached by male individuals, was observed in stations GP (13.9mm) and L3 (10.4mm).

The length-frequency histograms of the four Goro lagoon stations (Fig. 2) allow the distinction of two cohorts: one composed by small juveniles with a body length of modal size of 3mm and one comprising adult specimens of varying size. The latter includes females with body lengths ranging from about 5 to10mm, and males often bigger than 10mm. This condition was evident in station G4, where a clear bi-modal distribution could be observed. Stations G3 and GP differed: there was a relatively low percentage of juveniles in G3 and of adults in GP, respectively. In station G2, the intermediate length classes (5-8mm) predominated, while smaller and larger sized individuals were scarce.

n 10mm.between couples of stations allowed to orderion G4,the populations in the following sequence:could beG2 < GP = G3 < G4 (Tab. 2a).ed: thereIn Lesina lagoon statistical analyses were alsouvenilesperformed to confirm the differences shownuvely. Inby the "Box and Wiskers" plots (Fig. 3b),

= 6.47, df = 2, p < 0.05.

by the "Box and Wiskers" plots (Fig. 3b), excluding station LV where adult individuals were in short supply. The Kruskal-Wallis test demonstrated the very high statistical

In Lesina lagoon, *M. palmata* size was unimodally distributed (Fig. 2): juveniles

smaller than 2.2mm and adult males longer

than 10.4mm were not recorded. This was more

evident in stations L1, L3, L4 than in stations L2 and LV, where the number of collected

individuals was scarce. For the same reason,

we could not evaluate whether the differences

within replicates of stations L2 and LV were

statistically relevant. These differences were

not significant in all the other stations of

both lagoons, with the exception of station

L3 in Lesina lagoon (Kruskal-Wallis test: H

For the Goro lagoon, (Fig. 3a) shows the

distribution of adult M. palmata sizes in

the four stations. The Kruskal-Wallis test

(H=30.15, df=3, p<0.001) proved a very

highly statistically significant difference

among stations and the unpaired t-test

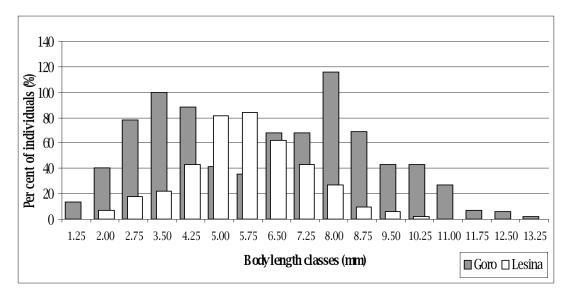


Figure 4. Length-frequency histograms of the two lagoons.

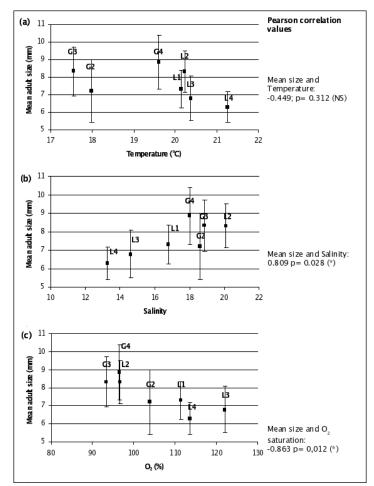


Figure 5. Relationship between mean size (body length) of *M. palmata* adults and values of temperature (a), salinity (b) and dissolved oxygen percent saturation (c) in the investigated stations of Goro and Lesina lagoons. Values of Pearson correlation are shown on the right.

Tab.2 – Results of the unpaired comparisons between *M. palmata* adult populations. Station LV was excluded from this analysis as only four adult specimens were present.

	Т	df	p
(2a)			
G2 <gp< td=""><td>-2.94</td><td>78</td><td>**</td></gp<>	-2.94	78	**
GP <g3< td=""><td>-0.18</td><td>111</td><td>NS</td></g3<>	-0.18	111	NS
GP <g4< td=""><td>-2.08</td><td>113</td><td>*</td></g4<>	-2.08	113	*
G3 <g4< td=""><td>-3.50</td><td>382</td><td>***</td></g4<>	-3.50	382	***
(2b)			
L4 <l3< td=""><td>-2.74</td><td>78</td><td>**</td></l3<>	-2.74	78	**
L3 <l1< td=""><td>-2.29</td><td>105</td><td>*</td></l1<>	-2.29	105	*
L1 <l2< td=""><td>-3.31</td><td>31</td><td>* *</td></l2<>	-3.31	31	* *

Tab. 3. Results of the BIO-ENV analysis: combination of K variables giving the highest rank correlations (Q) between similarity matrices of size classes and environmental data.

K	Best variables combination				
1	Salinity	-	-	0.579	
2	Salinity	Temperature	-	0.602	
2	Salinity	O2 saturation %	-	0.541	
2	Temperature	O2 saturation %	-	0.520	
3	Salinity	Temperature	O2 saturation %	0.551	

significance of the observed differences in adult body lengths (H=62.63, df= 4, p<0.001). The unpaired t-test between couples of stations ordered *M. palmata* populations as:L4<L3<L1<L2 (Tab. 2b).

If the two lagoons are compared, pooling the measurements of their various stations, length-frequency histograms confirm the above results (station by station), showing that the Goro population followed a bi-modal distribution, with two clearly recognizable cohorts, while in Lesina lagoon the dispersion of *M. palmata* size was lower and the population unimodal (Fig. 4). An unpaired t-test confirmed the significance of the different adult population size between Goro and Lesina (unpaired t-test: T = 16.53, df = 753, p < 0.001).

Mean adult size of *M. palmata* populations was negatively related with temperature (Fig. 5a) and positively related with salinity (Fig. 5b), but Pearson correlation with temperature was weak and not statistically significant (p>0.05). The relationship between size and dissolved oxygen percent saturation resulted negative (Fig. 5c): smaller mean sizes were observed at stations where oxygen saturation exceeded the 100% value. This could be related to the high primary production in such stations, which in turn might result in distrophic crises during the night or in other periods. Table 3 shows the results of the BIO-ENV analysis: salinity alone, and salinity combined with temperature, determined the highest rank correlations with size patterns (q=0.579 and q=0.602, respectively). The limited number of samples, reducing the power of correlation techniques, could be responsible for such relatively low values of correlation.

Discussion and conclusions

Melita palmata is known to cope well with different ranges of tide, salinity and temperature. For this reason, it is common and abundant along Atlantic and Mediterranean European coasts (Sconfietti, 1989; Marques and Bellan-Santini, 1990; Catrijsse et al, 1993; Bachelet et al, 1996; Conradi and López-González, 1999; Cunha et al, 1999; Węsławski and Legeżyńska, 2002; Kirkim et al, 2005). The literature provides some values of M. palmata maximum size, according to the geographical location of the collected specimens (Tab. 4). These locations broadly differ in temperature, which is considered an important factor affecting adult size (Sibly and Atkinson, 1994). Generally, larger maximum sizes correspond to latitudes with lower temperature, and the Goro and Lesina populations fit in this trend. In Lesina lagoon none of the specimens reached the four largest size classes (11-14mm) observed at Goro stations. Apart from general climatic factors, the influence of various physical-chemical variables has been hypothesized. In our data, temperature provided a rather weak relationship with M. palmata mean adult size. Temperature combined with salinity obtained the highest rank correlation with the distribution of size classes in the Goro and Lesina stations; salinity Table 4. Maximum *M. palmata* size (body length) reported in literature from different geographical areas and results of the present study.

Source	Lincoln (1979)	Petrescu (1989)	Petrescu(1989)	Alonso (1997)	Present study	Present study
Ocean,Sea	NE Atlantic	NE Atlantic	Black Sea	SW Atlantic	Mediterranean	Mediterranean
Country	Britain	France	Romania	Argentina	Italy (Goro)	Italy (Lesina)
M.palmata max_size(mm)	160	9.8	9.7	8.0	13.9	10.4

and oxygen displayed a high correlation with mean adult size values. Salinity and oxygen availability, in fact, can also influence the size spectrum of amphipods (Chapelle and Peck, 2004). However, the naturally high variability of these variables, typical of lagoon ecosystems (Elliott and Quintino, 2007), prevents from detecting precise trends, if lacking intensive ad-hoc schemes.

More generally, temperature, salinity and dissolved oxygen are indicators of the conditions of confinement, which are in turn related to environmental stress. Confined lagoon areas are, in fact, less resilient to potential impacts than areas exposed to marine vivification (Marchini and Occhipinti-Ambrogi, 2007). Therefore, low or high confinement can be reasonably associated with low or high stress, respectively.

Body size is often smaller in stressed environments (Barnes, 2005). For this reason, size class distribution of biological communities has recently been used as a novel quality descriptor in transitional waters (Alexandrova et al, 2007; Reizopoulou and Nicolaidou, 2007): small size classes have resulted dominant at the disturbed sites.

Within single species such as *M. palmata* we have shown highly significant differences both between and within the two lagoons. Larger sizes were observed where salinity was higher, temperature was lower and oxygen saturation was a little below 100%. Although a strict definition of confinement gradients, based on the concomitant analysis performed by the other groups engaged in the collaborative research, is out of the scope of the present paper, we have found that mean adult size was larger in stations where sea water inflow

was more abundant and steadier (Goro: G3, G4; Lesina: L2), while smaller size classes dominated in more confined stations (Goro: GP; Lesina: L3, L4). Station G2 (where the collected individuals were few) deviated from this pattern: located in an area of high seawater exchange, it displayed small adult specimens.

In conclusion, our study on the size variations of the amphipod *M. palmata* suggests that size differences of a single species can be interpreted in terms of ecological conditions, assuming that the presence of many large-sized adults can be considered as indicator of persistently favourable environmental conditions. However, our field observations should be confirmed by manipulation experiments, in order to separate the effects of the specific environmental factors that can affect the population size distribution.

Acknowledgements

This work has been carried out in the framework of a MIUR-COFIN 2003-05 research entitled "Nuovi Indicatori di stato Trofico e d'Integrità ecologica di Ambienti marini costieri e di transizione" (NITIDA). The authors acknowledge Dr. Silvano Bencivelli and Dr. Anna Gloria Angonese (Province of Ferrara) and Dr. Raffaele D'Adamo (CNR Institute of Marine Science – Lesina, Italy) for providing yearly mean values of water temperature in the two lagoons.

References

- Alexandrova V, Moncheva S, Slabakova N, Stefanova K, Doncheva V 2007. Application of biotic indices and body size descriptors of phyto- and zooplankton communities in Varna lagoon for ecological status assessment. *Transitional Waters Bulletin* 1 (3): 17-21. DOI: 10.1285/i1825229Xv1n3p17.
- Alonso GM 1997. Records of intertidal amphipods from the SouthWest Atlantic, with the description of a new species of *Elasmopus*. Journal of Crustacean Biology **17**: 745-757.
- Bachelet G, De Montaudouin X, Dauvin JC 1996. The quantitative distribution of subtidal macrozoobenthic assemblages in ArcachonBay in relation to environmental factors: a multivariate analysis. *Estuarine Coastal and Shelf Science* **42**: 371-391. DOI: 10.1006/ecss.1996.0025.
- Barnes DKA 2005. Body and resource size at the land-sea interface. *Marine Biology* **146**: 625-642. DOI: 10.1007/s00227-004-1451-2.
- Bartoli M, Viaroli P, Azzoni R, Giordani G 1997. Seasonal variations of sulphate reduction rates, sulphur pools and iron availability in the sediment of a dystrophic lagoon (Sacca di Goro, Italy). *Water Air Soil Pollution* **99**: 363-371. DOI: 10.1023/A:1018314700996.
- Bartoli M, Nizzoli D, Viaroli P, Turolla E, Castaldelli G, Fano EA, Rossi R 2001. Impact of *Tapes philoppinarum* farming on nutrient dynamics and benthic respiration in the sacca di Goro. *Hydrobiologia* **455**: 203-212. DOI: 10.1023/A:1011910422400.
- Basset A, Sangiorgio F, Pinna M 2004. Monitoring with benthic macroinvertebrates: advantages and disadvantages of body size descriptors. *Aquatic Conservation: Marine and Freshwater Ecosystems* 14 (S1): 43-58. DOI: 10.1002/aqc. 649.
- Bellan-Santini D 1998. Ecology. In Ruffo S. (ed) The Amphipoda of the Mediterranean, Part
 4. Memoires de l'Institut Oceanographique, Fondation Albert I^{er}, Prince de Monaco, Monaco, 869-894.
- Cattrijisse A, Mees J, Hamerlynck O 1993. The hyperbenthic Amphipoda and Isopoda of the Voordelta and the Westerschelde estuary. *Cahiers de Biologie Marine* **34**: 187-200.
- Chapelle G, Peck LS 2004. Amphipod crustacean size spectra: new insights in the relationships between size and oxygen. *Oikos* **106**: 167-175. DOI:10.1111/j.0030-1299.2004.12934.x.
- Chintiroglou CC, Antoniadou C, Baxevanis

A, Damianidis P, Karalis P, Vafidis D 2004. Peracarida populations of hard substrate assemblages in ports of the NW Aegean Sea (eastern Mediterranean). *Helgoland Marine Research* 58: 54-61. DOI: 10.1007/s10152-003-0168-9.

- Clarke KR, Ainsworth M 1993. A method of linking multivariate community structure to environmental variables. *Marine Ecology Progress Series* **92**: 205-219.
- Conradi M, López-González PJ 1999. The benthic Gammaridea (Crustacea, Amphipoda) fauna of Algeciras Bay (Strait of Gibraltar): distributional ecology and some biogeographical considerations. *Helgoland Marine Research* 53: 2-8. DOI: 10.1007/PL00012134.
- Conradi M, López-Gonzáles PJ, García-Gómez JC 1997. The Amphipod community as a bioindicator in Algeciras bay (Southern Iberian Peninsula) based on a spatio-temporal distribution. *P.S.Z.N.*, *Marine Ecology* **18**: 97-111.
- Cozzolino GC 1995. Macrofitobenthos della laguna di Lesina: cartografia estiva. *Biologia Marina Mediterranea* **2**: 361-363.
- Cunha MR, Sorbe JC, Moreira MH 1999. Spatial and seasonal changes of brackish peracaridan assemblages and their relation to some environmental variables in two tidal channels of the Ria de Aveiro (NW Portugal). *Marine Ecology Progress Series* **190**: 69-87.
- Durou C, Mouneyrac C, Amiard-Triquet C, 2008. Environmental quality assessment in estuarine ecosystems: Use of biometric measurements and fecundity of the ragworm *Nereis diversicolor* (Polychaeta, Nereididae). *Water Research*, **42**: 2157-2165. DOI: 10.1016/j.watres.2007.11.028.
- Elliott M, Quintino V 2007. The Estuarine Quality Paradox, Environmental Homeostasis and the difficulty of detecting anthropogenic stress in naturally stressed areas. *Marine Pollution Bulletin* 54: 640-645. DOI:10.1016/j. marpolbul.2007.02.003.
- Fabbrocini A, Guarino A, Scirocco T, Franchi M, D'Adamo R, 2005. Integrated biomonitoring assessment of the Lesina Lagoon (Southern Adriatic Coast, Italy): preliminary results. *Chemistry and Ecology* **21**: 479-489. DOI: 10.1080/02757540500438623.
- Fano EA, Mistri M, Rossi R 2003. The ecofunctional quality index (EQI): a new tool for assessing lagoonal ecosystem impairment.

^{© 2008} University of Salento - SIBA http://siba2.unile.it/ese

Estuarine Coastal and Shelf Science **56**: 709-716. DOI:10.1016/S0272-7714(02)00289-5.

- Gemelli A, Marchini A, Sconfietti R 2001. Estuarine gradients among and within Northern Adriatic lagoons. *Studi Trentini di Scienze Naturali, Acta Biologica* **78**: 219-226.
- Gómez-Gesteira JL, Dauvin J-C 2000. Amphipods are good bioindicators of the impact of oil-spills on soft-bottom macrobenthic communities. *Marine Pollution Bulletin* **40**: 1017-1027. DOI: 10.1016/S0025-326X(00)00046-1.
- Guerra-García JM, García-Gómez JC 2001. The spatial distribution of Caprellidae (Crustacea: Amphipoda): a stress bioindicator on Ceuta (North Africa, Gibraltar Area). P.S.Z.N., Marine Ecology 22: 357-367. DOI:10.1046/j.1439-0485.2001.01757.x.
- Karaman GS 1982. Family Gammaridae. In Ruffo S. (ed) The Amphipoda of the Mediterranean, Part 1. Memoires de l'Institut Oceanographique, Fondation Albert I^{er}, Prince de Monaco. Monaco, 245-360.
- Kirkim F, Sezgin M, Katagan T, Kocatas A, Ates AS 2005. Peracarid Crustacea fauna of rocky communities in Turkish Aegean Sea coasts. E.U. *Journal of Fisheries and Aquatic Sciences* 22 : 101-107. (In Turkish)
- Lincoln RJ 1979. British Marine Amphipoda: Gammaridea. British Museum (Natural History), London, UK.
- Locatelli C, Torsi G 2002. A new voltammetric method for the simultaneus monitoring of heavy metals in sea water, sediments, algae and clams: application to the Goro bay ecosystem. *Environmental Monitoring and assessment* **75**: 281-292. DOI: 10.1023/a:1014856302333.
- Marchini A, Occhipinti-Ambrogi A 2007. TWIN: a two-levels index to evaluate ecological quality status in lagoon environments by means of hard bottom zoobenthos. *Chemistry & Ecology* 23: 427-442. DOI: 10.1080/02757540701702751.
- Marchini A, Gauzer K, Occhipinti-Ambrogi A 2004. Spatial and temporal variability of hard-bottm macrofauna in a disturbed coastal lagoon (Sacca di Goro, Po River Delta, Northwestern Adriatic Sea). *Marine Pollution Bulletin* **48**: 1084-1095. DOI: 10.1016/j.marpolbul.2003.12.015.
- Marques JC, Bellan-Santini D 1990. Faune d'Amphipodes des milieux lagunaires du Portugal: actualisation des données et comparaison avec d'autres systèmes Atlantiques et Méditerranéens. *Mésogée (Bulletin du Museum* d'Historie Naturelle de Marseille) **50**: 53-61.

- Mistri M, Fano EA, Rossi G, Caselli K, Rossi R 2000. Variability in macrobenthos communities in the Valli di Comacchio, Northern Italy, a hypereutrophized lagoonal ecosystem. *Estuarine Coastal and Shelf Science* **51**: 599-611. DOI: 10.1006/ecss.2000.0697.
- Mistri M, Rossi R, Fano EA 2001. Structure and secondary production of a soft bottom macrobenthic community in a brackish lagoon (Sacca di Goro, north-easthern Italy). *Estuarine Coastal and Shelf Science* **52**: 605-616. DOI: 10.1006/ecss.2001.0757.
- Mouillot D, Spatharis S, Reizopoulou S, Laugier T, Sabetta L, Basset A, Do Chi T 2006. Alternatives to taxonomic-based approaches to assess changes in transitional water communities. *Aquatic Conservation: Marine and Freshwater Ecosystems* **16**, 469–482. DOI: 10.1002/aqc.769.
- Nonnis Marzano C, Scalera Liaci L, Fianchini A, Gravina F, Mercurio M, Corriero G 2003. Distribution, persistence and change in the macrobenthos of the lagoon of Lesina (Apulia, southern Adriatic Sea). *Oceanologica acta* **26**: 57-66. DOI: 10.1016/s0399-1784(02)01229-X.
- Petrescu I 1989. Contribution to the study of the Amphipods of Romania. Comparative study of two populations of *Melita palmata* (Montagu, 1804) (Crustacea, Amphipoda). Travaux du Muséum d'Histoire Naturelle «*Grigore Antipa*» 30: 187-191.
- Reizopoulou S, Nicolaidou A 2007. Index of size distribution (ISD): a method of quality assessment for coastal lagoons. *Hydrobiologia* 577, 141-149. DOI: 10.1007/978-1-4020-6008-3.
- Reizopoulou S, Thessalou-Legaki M, Nicolaidou A 1996. Assessment of disturbance in Mediterranean lagoons: an evaluation of methods. *Marine Biology* **125**: 189-197. DOI: 10.1007/BF00350773.
- Relini G, Matricardi G, Bianchi CN, Diviacco G, Morri C, Pisano E 1985. Il macrobenthos di substrato duro dell'area deltizia padana. *Nova Thalassia* 7: 253-280.
- Robson BJ, Barmuta LA, Fairweather PG 2005. Methodological and conceptual issues in the search for a relationship between animal body-size distributions and benthic habitat architecture. *Marine and Freshwater Research* **56**: 1-11. DOI: 10.1071/MF04210.
- Sconfietti R 1989. Ecological zonation and dynamics of hard-bottom peracarid communities

along the lagoon estuary of the river Dese (lagoon of Venice, Northern Adriatic Sea). *Rivista di Idrobiologia* **28**: 3-31.

- Sibly RM, Atkinson D 1994. How rearing temperature affects optimal adult size in ectotherms. *Functional Ecology* 8: 486-493.
- Viaroli P, Christian RR 2003. Description of trophic status, hyperautotrophy and dystrophy of a coastal lagoon through a potential oxygen production and consumption index-TOSI: Trophic Oxigen Status Index. *Ecological Indicators* 3: 237-250. DOI: 10.1016/j.ecolind.2003.11.001.
- Viaroli P, Pugnetti A, Ferrari I 1992. Ulva rigida growth and decomposition processes and related effects on nitrogen and phosphrus cycles in a costal lagoon (Sacca di goro, Po river Delta). In Colombo G., Ferrari I., Ceccherelli V.U., Rossi R. (eds) Marine Eutrophication and population Dynamics. Olsen & Olsen, Fredensborg, Denmark, 77-84.
- Viaroli P, Azzoni M, Bartoli M, Tajé L 2001. Evolution of the trophic conditions and dystrophic outbreaks in the sacca di Goro Lagoon (Northern Adriatic Sea). In Faranda F.M., Guglielmo L., Spezie G. (eds) Mediterranean Ecosystems: Structures and Processes. Springer-Verlag, Berlin, Germany, 467-475.
- Wsęsławski JM, Legeżyńska J 2002. Life cycles of some arctic amphipods. *Polish Polar Research*.
 23: 253-264.